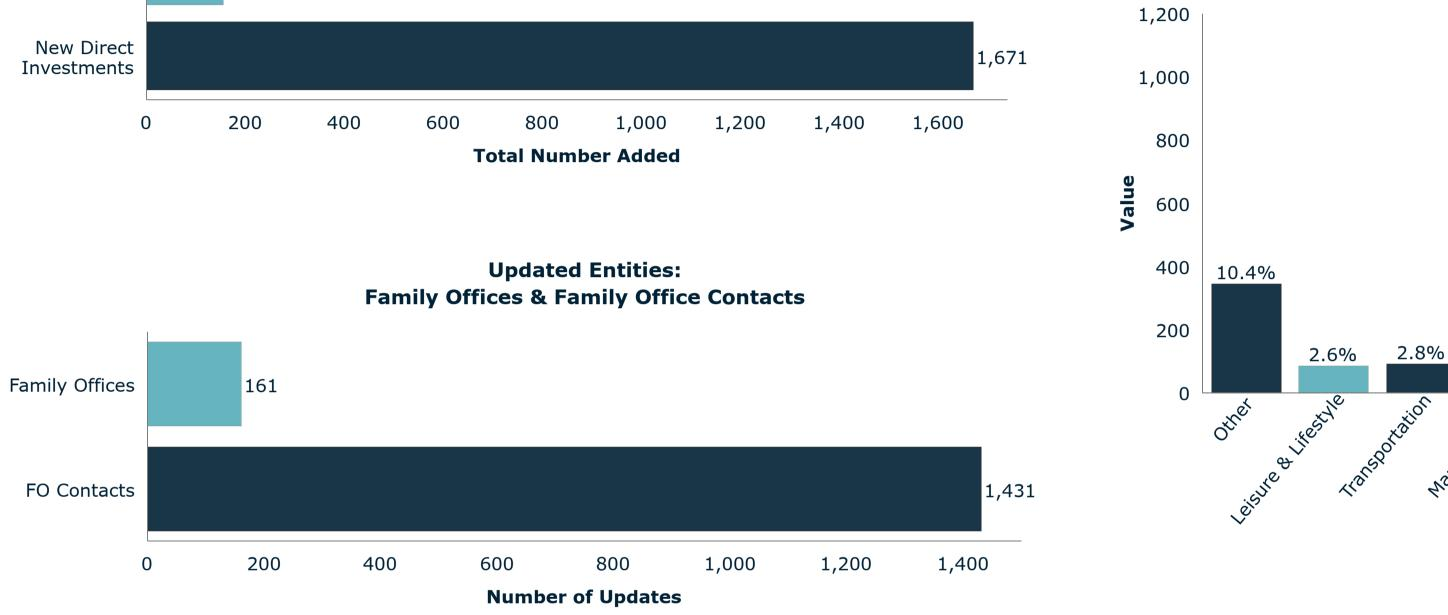
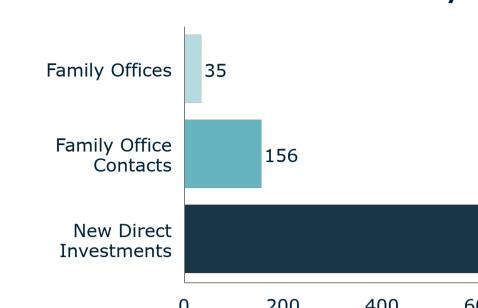
MONTHLY FAMILY OFFICE REPORT DECEMBER 2019





2,050





26 Billion+

Total New Family Office Assets Added

Total Additions: New Family Offices, Contacts & Direct Investments

Blending research, analytics and technology into a single one-stop solution, FINTRX provides further analysis into the many family office data trends our research team has compiled from December of 2019.

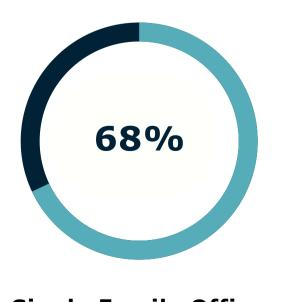
5.5%

3.7%



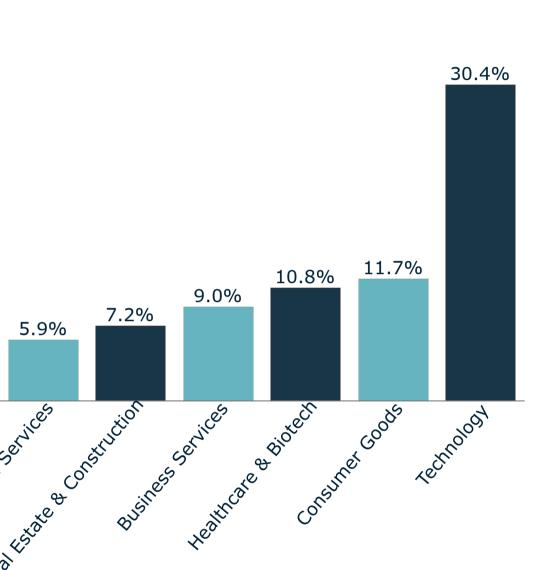
Family Office Real Estate Exposure: European vs North American

ស្រ៍ស្ថ័ស្ថ៍ស្ថ៍ស្ថ៍ស្ថ៍ស្ថ៍ស្តែស្តែស្តែស្តែ ត់ជាជាតាជាតាត់ដោយតាត់



Single Family Offices

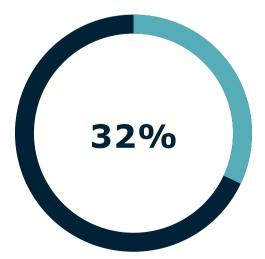




December Family Office Direct Investment Activity by Sector

Top 10 Sectors

SFO vs MFO Breakdown



Multi-Family Offices